

TROPICAL AGRICULTURAL SCIENCE

Journal homepage: http://www.pertanika.upm.edu.my/

Effects of Flooding and Alternate Wetting and Drying on the Yield Performance of Upland Rice

Mohd Khairi, Mohd Nozulaidi and Md Sarwar Jahan*

Faculty of Bioresources and Food Industry, Universiti Sultan Zainal Abidin, 22200 Besut, Terengganu, Malaysia

ABSTRACT

Water-wise rice cultivation is a growing concern in rice production. We justified the effects of different water levels on rice production of upland variety. A completely randomised design was arranged with four treatments (T1: flooding at 5 cm depth, T2: flooding at 1 - 3 cm depth, T3: saturated to 1 cm flooding, and T4: alternative wetting and drying, or AWD) with five replications. Yield, plants and soil parameters were evaluated. Upland rice variety showed improved yields and yield parameters under flooding at 5 cm depth treatment than alternative wetting and drying treatment. Flooding water significantly increased plant height, tiller numbers, panicle numbers, panicle height, grains per panicle and yield compared to AWD treatment. Chlorophyll (Chl) content increased gradually with increasing plant age but flooding at 5 cm treatment increased Chl content after the secondary tillering. Net photosynthesis rate (Pn) and relative water content (RWC) decreased in plants under alternative wetting and drying treatment than control treatment. Saturated to 1 cm flooding treatment saved 42% of water used in the treatment of flooding at 5 cm depth, which showed a similar water use efficiency (WUE) to alternative wetting and drying treatment. However, treatments of flooding at 1-3 cm depth and saturated to 1 cm flooding showed a similar effects on rice yield. Meanwhile, saturated or above soil water condition did not affect soil pH, soil electric conductivity (EC) and phytoavailability of nutrients in the soil. These results suggested that saturated to 1 cm flooding irrigation

ARTICLE INFO

Article history: Received: 18 December 2014 Accepted: 3 March 2016

E-mail addresses: khairi0102@gmail.com (Mohd Khairi), nozulaidinordin@gmail.com (Mohd Nozulaidi), sarwarjahan@unisza.edu.my (Md Sarwar Jahan) * Corresponding author could increase rice yield of upland variety and save fresh water for other purposes at the same time.

Keywords: Water use efficiency, chlorophyll content, photosynthesis, relative water content, flooding effects, rice yield

INTRODUCTION

Rice is a staple food which provides about 32% of total calorie uptake and about 90-91% of total rice produced and consumed in Asia (IRRI, 2012). In Asia, irrigated agriculture accounts for about 90% of the freshwater, while rice farming only consumes about 50% of that fresh water (Cantrell & Hettel, 2005). Between 1955 and 1990, water availability per capita dropped by 40-60%, and further dropping at 15 - 54% is expected in the next few years (Gleick, 1993). Malaysia needs approximately 20 billion m³ by 2020 to fulfil domestic and industrial demands (Keizrul & Azuhan, 1998). In addition, water rationing during rainless situation shows a critical condition for fresh water in Selangor state (Koon & Pakiam, 2014). Therefore, it is important to produce rice that needs less water to cut down water supply for rice cultivation and ensure sustainable rice production.

Plant growth and grain yield are affected by water deficit in soil (Pirdashti et al., 2004). Less water affects transpirational functions to regulate effectively in irrigated rice variety (Vandeleur et al., 2009), while upland rice may persist under less water condition and sustain production (Dahamarudin & Rivaie, 2013). Soil water status that is below saturated condition affects the production of rice (Sariam et al., 2004). Under less water condition, irrigated rice variety shows low tissue water potential (Kato et al., 2004) which may affect net photosynthesis rate. Water and soil stresses affect net photosynthesis rate, photosynthetically active radiation (Inani et al., 2015; Munirah et al., 2015a; Syuhada et al., 2016). Chlorophyll function, on the other hand, is important to regulate light reaction in photosystem II to produce light energy, which might affect crop yield (Jahan et al., 2016). In addition, flooded soil-system reduced oxygen in soil may cause a decline of redox reaction but less water ensures higher redox value in the soil (Sarwar, 2004) that might indicate oxygen availability for root growth and absorb nutrients from soil effectively. Therefore, water in rice cultivation should be applied in a logical way to reduce water use in rice cultivation without affecting yield and plant properties.

Rice production system requires approximately 1900 to 5000 litres of water to produce 1 kg of grain (Haefele et al., 2009). By 2025, about 10% of irrigated rice will face water scarcity (Bouman et al., 2007). Therefore, we need to focus on upland rice production to minimise water use and increase rice production. To date, a lot of research has been done on reducing water use in lowland rice cultivation (Sarwar, 2004; Bouman et al., 2007; Jahan et al., 2013a) but less attention was given to study the effects of different water regimes on upland rice cultivation. Therefore, this study was conducted to find the effects of less water use on rice yield and physiological parameters of upland rice. In this study, we provide information that shows upland rice variety provides higher production and better physiological performance under 1 cm flooding than alternative wetting drying condition.

METHODOLOGY

Plant Materials and Experiment Setup

Four-day old pre-sprouted rice seeds of WAB 96-1-1 were grown in a pot measuring of 25 cm \times 25 cm x 35 cm. All pots were filled with soil leaving 5 cm spaces from the top of the pot and two holes were made at 0 cm and 1 cm above the soil level to maintain water levels. There were four treatments [T1: flooding at 5 cm depth (control; irrigate when the water level dropped at 3 cm), T2: flooding at 3 cm depth (irrigate when the water level dropped at 1 cm), T3: flooding at 1 cm depth (irrigate when the soil water level dropped at saturated level) and T4: alternative wetting and drying (AWD; wetting at 5 cm flooding when the water level dropped at drying level of -33 Kpa)] arranged according to the completely randomised design (CRD) with five replications. Soil water potential values were determined by using ECHO soil moisture sensors. The experiment was conducted under a rain shelter. Insect, disease and weeds were controlled according to Sarwar et al. (2004). Fertilisers were applied according to the previous studies (Sarwar & Khanif, 2005; Khairi et al., 2015a).

Measurement of the Parameters

At harvest, yield and yield related parameters were measured according to Jahan et al. (2012, 2013a). A portable SPAD-502 chlorophyll meter (Minolta Technologies, Japan) was used to measure chlorophyll content in leaves (Abdulkadir et al., 2015; Khairi et al., 2015b; Nozulaidi et al., 2015). The second uppermost collared-leaf was used to determine Chl content at different weeks after planting. A CI-340 portable photosynthesis meter (CID Biosciences, Inc., USA) was used to determine net photosynthesis rate (Munirah et al., 2015b). The leaf relative water content was measured according to Chelah et al. (2011). It is important to note that water needed for land preparation was not considered in this experiment. This experiment was conducted under rain shelter, therefore, rainwater was considered as zero (0). Water saving was calculated against the control treatment. Water use efficiency (WUE) was calculated from the grain yield divided by the amount of irrigation water applied in the treatments. Meanwhile, soil pH and soil EC were measured using portable Mettler Toledo MP120 pH meter and soil EC meter, respectively. Soil extracts were collected using soil sampler model SPS200, whereas nitrogen (N), phosphorus (P) and potassium (K) were measured according to Sarwar (2004) and Jahan et al. (2013a).

Statistical Analysis

The data were analysed for the analysis of variance (ANOVA). The means were compared by using Duncan's Multiple Range Test (DMRT) at 5% level by utilising the SPSS software (Version 17), MS Excel and Minitab 16.

RESULTS

Effects of Flooding Water on Plant Height, Yield and Yield Parameters

Results indicated that different water levels did not affect plant height in the first few weeks but it was affected thereafter (Figure 1A). Plant height gradually increased with increasing plant age regardless of the effects of treatments (Figure 1A). Application of water increased tiller and panicle numbers/hill and panicle height of rice plants compared to alternative wetting and drying treatment (Figure 1B). Seed size did not affect by water stress (data not shown). Flooding water (Treatments T1 to T3) significantly increased total grains and filled grains per panicle (Figure 1C). Furthermore, alternative wetting and drying treatment significantly affected rice yield (Figure 1C) which made the lowest yield, although continuous flooding at 5 cm made the highest yield.

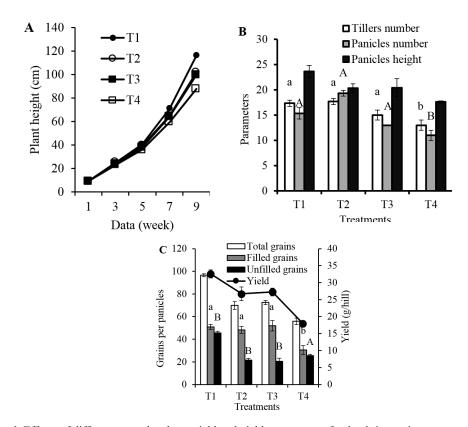


Figure 1. Effects of different water levels on yield and yield parameters of upland rice variety.

A. Plant height was measured at different weeks under different water levels; T1 (closed round), T2 (open round), T3 (closed square) and T4 (open square). B. Plant produced tillers number (open bars), panicles number (gray bars) and panicle height (black bars) under different water regimes. C. Left panel shows total grains per panicle (open bars), filled grains per panicle (gray bars), unfilled grains per panicle (black bars) and right panel shows the yield of rice (line graph). Here, T1 stands for flooding at 5 cm depth, T2 stands for flooding at 1 - 3 cm depth, T3 stands for saturated to 1 cm flooding and T4 stands for alternative wetting and drying.

Pertanika J. Trop. Agric. Sci. 39 (3) 299 - 309 (2016)

Effects of Flooding Water on Chlorophyll Content and Net Photosynthesis Rate (Pn) in Leaves

Chlorophyll content did not affect in all treatments for the first five weeks but significantly increased chlorophyll contents afterward (Figure 2). Figure 3 showed that Pn rate decreased with decreasing water input in soil but the decrement was not significant until T3 treatment. Pn rate was significantly higher in plants under different treatments (T1 to T3) than that of plants under T4 treatment.

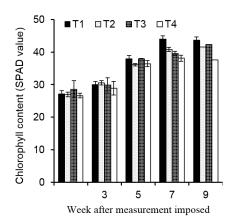


Figure 2. Effects of different water regimes on chlorophyll content in leaves of rice plants.

T1 (closed bars), T2 (dotted bars), T3 (grid bars) and T4 (open bars). Vertical bars indicate standard deviation. Here, T1 is for flooding at 5 cm depth, T2 is for flooding at 1 - 3 cm depth, T3 is for saturated to 1 cm flooding, and T4 is for alternative wetting and drying.

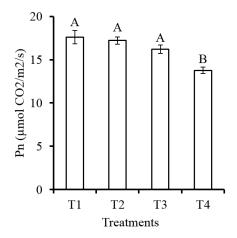


Figure 3. Effects of different water regimes on net photosynthesis rate in leaves of rice plants. Here, T1 is for flooding at 5 cm depth, T2 is for flooding at 1 - 3 cm depth, T3 is for saturated to 1 cm flooding, and T4 is for alternative wetting and drying.

Pertanika J. Trop. Agric. Sci. 39 (3): 299 - 309 (2016)

Effects of Flooding Water on Leaf RWC, Water use and WUE

The highest RWC was recorded in T2 treatment and non-significant difference with T1 and T3 (Figure 4A). In contrast, the lowest RWC was recorded in T4 treatment. Water volume used in T3 and T4 treatments was almost similar (Figure 4B) but it was significantly lower than T1 and T2 treatments. Water volume used in rice cultivation increased with increasing depth and duration of irrigation water used (Figure 4B). The potency of water use was found to be the sequence of T1 > T2 > T4> T3. The treatments T4, T3 and T2 saved water about 43, 42 and 29%, respectively, over the control (data not shown). Figure 4B also shows that water use efficiency in T3 treatment was significantly higher than other treatments, while T2 and T4 treatments showed similar WUE whereas control (T1) showed significantly lower (Figure 4B, line graph).

Effects of Flooding Water on Soil pH and Soil EC Value in Soil

Soil pH and EC readings were determined to justify the effects of flooding water on soil chemical properties (Sarwar, 2004). Flooding water had no significant influence on soil pH until T3 treatment and soil pH significantly decreased in T4 treatment as compared to the control (Figure 5A). On the other hand, flooding water reduced soil EC value compared to AWD treatment, which indicates solute accumulation in soil (Figure 5B).

Effects of Flooding Water on Phytoavailability of Nitrogen, Phosphorus and Potassium in Soil Solution

Figure 6A shows that the concentrations of N and K decreased with time under water stress and even decreased with decreasing water levels (Figs. 6A & 6C). These results are consistent with some previous results by

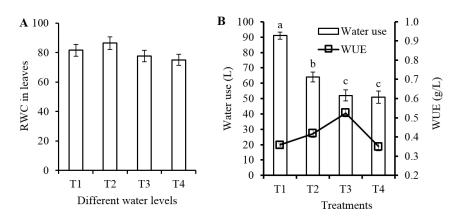


Figure 4. Effects of different water regimes on relative water content and water productivity.

A. Relative water content in leaves of rice plants grown on different water treatments. B. Water use (open bars) and WUE (line graph) under different water treatments. Here, T1 is for flooding at 5 cm depth, T2 is for flooding at 1 - 3 cm depth, T3 is for saturated to 1 cm flooding, and T4 is for alternative wetting and drying.

Pertanika J. Trop. Agric. Sci. 39 (3) 299 - 309 (2016)

Jahan et al. (2012, 2013b). Flooding water did not affect P concentration in soil solution except for T4 treatment, which significantly

decreased P availability in soil solution. This finding is also consistent with the previous results by Sarwar et al. (2004).

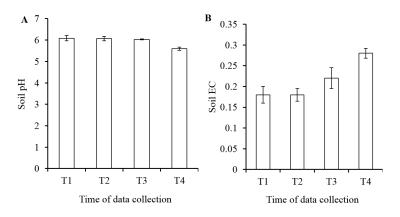


Figure 5. Effects of different water regimes on soil pH (A) and soil electric conductivity (B). Here, T1 is for flooding at 5 cm depth, T2 is for flooding at 1 - 3 cm depth, T3 is for saturated to 1 cm flooding and T4 is for alternative wetting and drying.

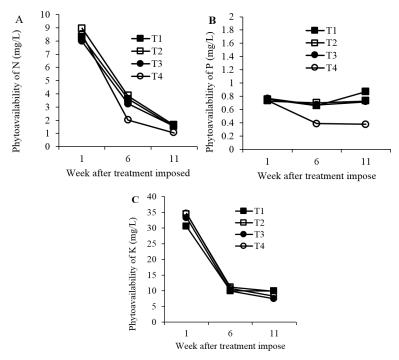


Figure 6. Effects of different water regimes on phytoavailability of nutrients.

Phytoavailability of nitrogen (A), phosphorus (B) and potassium (C) in soil solution different water treatments, T1 (closed square), T2 (open square), T3 (close round) and T4 (open round). Here, T1 is for flooding at 5 cm depth, T2 is for flooding at 1 - 3 cm depth, T3 is for saturated to 1 cm flooding, and T4 is for alternative wetting and drying.

DISCUSSION

Malaysia still practices conventional flooded rice cultivation system, which leads to use higher amounts of fresh water compared to the less water rice production system (Sarwar et al., 2004). This study showed that uses of flooding water increased production of upland rice (Figure 1). Upland plants might enhance physiological function under flooding condition than AWD condition. These results are supported by the effects of AWD treatment on grain filling stage that might lead to a reduction of grain filling per panicle (Figure 1C). In contrast, saturated and above water condition did not affect filled grains per panicle, the finding which is consistent with that of Sarwar et al. (2004). Therefore, these results suggested that upland rice might increase yield and yield parameter when grown under saturated or above soil water condition than alternative wetting and drying condition.

Chlorophyll content in leaves controls crop productivity by modulating physiological function in plants (Jahan et al., 2016). The finding of this study stated that flooding water treatment induced the accumulation of chlorophyll content (Figure 2), which might increase photosynthesis rate in plants (Figure 3). These results suggested that application of flooding water in upland rice variety might affect Chlfunctioned plant growth and development (Khairi et al., 2015b). Furthermore, higher Chl content in wild type plants indicates higher GSH content in plants compared to Chl-deficient mutant (Jahan et al., 2011). This also supports that flooding treatments (T1, T2 and T3) might affect GSH content that enhanced physiological function in the plant. In addition, Kura-Hotta et al. (1987) stated that photosynthesis is affected by water stress, which supports this study that saturated or above water condition did not affect Pn rate in upland rice plants (Figure 3).

Drought reduces relative water content in leaves under T4 treatment (Figure 4A). Water use efficiency increased in T3 treatments compared to T4 and T1 treatments (Figure 4B) indicating that less water might ensure sustainable rice production and reduce water use over the control. In contrast, soil pH decreased (Figure 5A) but EC value increased in the soil of T4 treatment (Figure 5B). Under anaerobic condition, bio-chemical reaction might not affect soil pH; this indicates unaffected phytoavailability of nutrients in the soil (Figure 6). Nitrogen decreased in the soil of T4 treatment; this might due to different transformation processes of nitrogen in the soil, e.g. nitrification. P is less deficient in flooded soil than in upland soil due to the highly available forms of P in flooded soils (Thiyagarajan & Selvaraju, 2001), while Olk et al. (1995) suggested that plant-available K decreases after flooding of dry soil due to fixation. These results confirmed that saturated or above water condition did not affect nutrients phytoavailability in the soil.

CONCLUSION

Soil water condition at saturated or above it did not affect water use, Chl content, soil

chemical properties and rice production. In addition, T3 treatment reduced water use but increased WUE and rice yield. Farmers could implement irrigation water at saturated to 1 cm flooding to increase rice production by using upland variety without affecting soil and plant parameters but saving a larger amount of fresh water instead.

ACKNOWLEDGEMENTS

This work was supported by the FRGS Project FRGS/2/2014/STWN03/UNISZA/02/1 and Faculty of Bioresources and Food Sciences, Universiti Sultan Zainal Abidin, Kuala Terengganu, Malaysia.

REFERENCES

- Abdulkadir, A. R., Jahan, M. S., & Zawawi, D. D. (2015). Effect of chlorophyll content and maturity on totalphenolic, total flavonoid contents and antioxidant activity of *Moringa oleifera* leaf (miracle tree). *Journal of Chemical and Pharmaceutical Research*, 7(5), 1147-1152.
- Bouman, B. A. M., Feng, L., Tuong, T. P., Lu, G., Wang, H., & Feng, Y. (2007). Exploring options to grow rice under water-short conditions in northern China using a modelling approach. II: Quantifying yield, water balance components, and water productivity. *Agricultural Water Management*, 88, 23-33.
- Cantrell, R. P., & Hettel, G. P. (2005). Research strategy for rice in the 21st century. In K. Toriyama, K. L. Heong, & B. Hardy (Eds), *Rice is life: scientific perspectives for the 21st century.* Proceedings of the World Rice Research Conference held in Tokyo and Tsukuba, Japan, 4-7 November 2004. Los Baños (Philippines): International Rice Research Institute, and Tsukuba (Japan): Japan International Research Center for Agricultural Sciences. CD. pp. 26-37.

- Chelah, M. K. B., Nordin, M. N. B., Musliania, M. I., Khanif, Y. M., & Jahan, M. S. (2011). Composting increases BRIS soil health and sustains rice production on BRIS soil. *ScienceAsia*, 37(4), 291-295.
- Dahamarudin, L., & Rivaie, A. A. (2013). Germination capacity, growth and yield of three upland rice varieties increased following seed invigoration treatments. *International Research Journal of Agricultural Science and Soil Science*, 3(2), 43-50.
- Gleick, P. H. (1993). *Water in crisis: A guide to the world's fresh water resources*. New York, USA: Oxford University Press.
- Haefele, S. M., Siopongco, J. D. L. C., Boling, A. A., Bouman, B. A. M., & Tuong, T. P. (2009).
 Transpiration efficiency of rice (*Oryza sativa L.*) *Field Crops Research*, 111(1), 1-10.
- IRRI. (2012). Annual Report for 2011. Los Baños, Philippines.
- Jahan, M. S., Nakamura, Y., & Murata, Y. (2011). Histochemical quantification of GSH contents in guard cells of *Arabidopsis thaliana*. *ScienceAsia*, 37, 281-284.
- Jahan, M. S., Khanif, Y. M., Sinniah, U. R., Nozulaidi, M. B. N., & Khairi, M. B. C. L. (2012). Bioavailability of soil nitrogen in low water input rice production. *Journal of Sustainability Science and Management*, 7, 207-212.
- Jahan, M. S, Khanif, Y. M., & Sinniah, U. R. (2013a). Effects of low water input on rice yield: Fe and Mn bioavailability in soil. *Pertanika Journal of Tropical Agricultural Science*, 36(1), 27-34
- Jahan, M. S., Nozulaidi, M. B. N., Khairi, M. B. C. L., & Khanif, Y. M. (2013b). Effects of water stress on rice production: bioavailability of potassium in soil. *Journal of Stress Physiology* and Biochemistry, 9(2), 97-107.
- Jahan, M. S., Nozulaidi, M., Khairi, M., & Mat, N. (2016). Light-harvesting complexes in

photosystem II regulate glutathione-induced sensitivity of Arabidopsis guard cells to abscisic acid. *Journal of Plant Physiology*, 195, 1-8.

- Kato, Y., Satoshi, H., Akiniko, K., Abe, J., Urasaki, K., & Yamagishi, J. (2004). *Enhancing grain yield of rice (Oryza sativa L.) under upland conditions in Japan*. 4th International Crop Science Congress, Brisbane, Australia.
- Keizrul, A., & Azuhan, M. (1998). An Overview of Water Resources Utilization and Management in Malaysia. Seminar on Local Communities and the Environment II. Environment Protection Society, Petaling Jaya, Malaysia.
- Khairi, M., Nozulaidi, M., & Jahan, M. S. (2015a). Effects of different Water Levels on Physiology and Yield of Salinity Rice Variety. *Australian Journal of Basic and Applied Sciences*, 9(2), 339-345.
- Khairi, M., Nozulaidi, M., Afifah, A., & Jahan, M. S. (2015b). Effect of various water regimes on rice production in lowland irrigation. *Australian Journal of Crop Science*, 9(2), 153-159.
- Koon, C. P., & Pakiam, R. (2014). Water Rationing Begins Outside Malaysia Capital Amid Drought. Retrieved April 19, 2014 from http://www. bloomberg.com/news/2014-02-25/waterrationing-begins-outside-malaysia-s-capitalamid-drought.html.
- Kura-Hotta, M., Satoh, K., & Katoh, S. (1987). Relationship between photosynthesis and chlorophyll content during leaf senescence of rice seedlings. *Plant Cell Physiology*, 28(7), 1321-1329.
- Munirah, N., Jahan, M. S., Nashriyah, M. (2015a). N-acetylcysteine and Zn regulate corn yield. *ScienceAsia*, 41(4), 246–250.
- Munirah, N., Khairi, M., Nozulaidi, M., & Jahan, M. S. (2015b). The Effects of Zinc Application on Physiology and Production of Corn Plants. *Australian Journal of Basic and Applied Science*, 9(2), 362-367.

- Inani, N., Nozulaidi, M., Khairi, M., Abdulkadir, A. B., Jahan, M. S. (2015). Glutathione functions on physiological characters of corn plants to enhance Mn-induced corn production. *Pertanika Journal of Tropical Agricultural Science*, 38(4), 509-518.
- Nozulaidi, M., Khairi, M., Jahan, M. S. (2015). Effects of different salinity levels on rice production. *Australian Journal of Basic and Applied Science*, 9(5), 524-530.
- Olk, D. C., Cassmon, K. G., & Carlson, R. M. (1995). Kinetics potassium fixation in vermiculite soil under different moisture regimes. *Soil Science Society of America Journal*, 59(2), 423-429.
- Pirdashti, H., Sarvestani, Z. T., Nematzadeh, G., & Ismail, A. (2004). Study of water stress effects in different growth stages on yield and yield components of different rice (Oryza sativa L.) cultivars. The 4th International Crop Science Congress. Brisbane, Australia.
- Sariam, O. (2004). Growth of non-flooded rice and its response to nitrogen fertilization. (Doctoral Thesis dissertation). Department of Land Management, Faculty of Agriculture, Universiti Putra Malaysia.
- Sarwar, M. J. (2004). Rice production under different water input. (MS Thesis dissertation). Department of Land Management, Faculty of Agriculture, Universiti Putra Malaysia.
- Sarwar, M. J., & Khanif, Y. M. (2005). Techniques of water saving in rice production in Malaysia. *Asian Journal of Plant Sciences*, 4, 83–84.
- Sarwar, M. J., Khanif, Y. M., Syed Omar, S. R., & Sinniah, U. R. (2004). The Effect of Different Water Regimes on Yield and Bioavailability of Phosphorus in Rice Production in Malaysia. *Malaysian Journal of Soil Science*, *8*, 53-62.
- Syuhada, N., & Jahan, M. J. (2016). Glutathione functions on physiological characters to increase copper-induced corn production. *Russian Agricultural Sciences*, 42(1), 5-10.

- Thiyagarajan, T. M., & Selvaraju, R. (2001). Watersaving rice cultivation in India. Proceedings of an international workshop on water-saving rice production system, Nanjing University, China, pp.15-45.
- Vandeleur, R. K., Mayo, G., Shelden, M. C., Matthew Gilliham, M., Kaiser, B. N., & Tyerman, S. D. (2009). The role of plasma membrane intrinsic protein aquaporins in water transport through roots: diurnal and drought stress responses reveal different strategies between isohydric and anisohydric cultivars of grapevine. *Plant Physiology*, 149(1), 445–460.